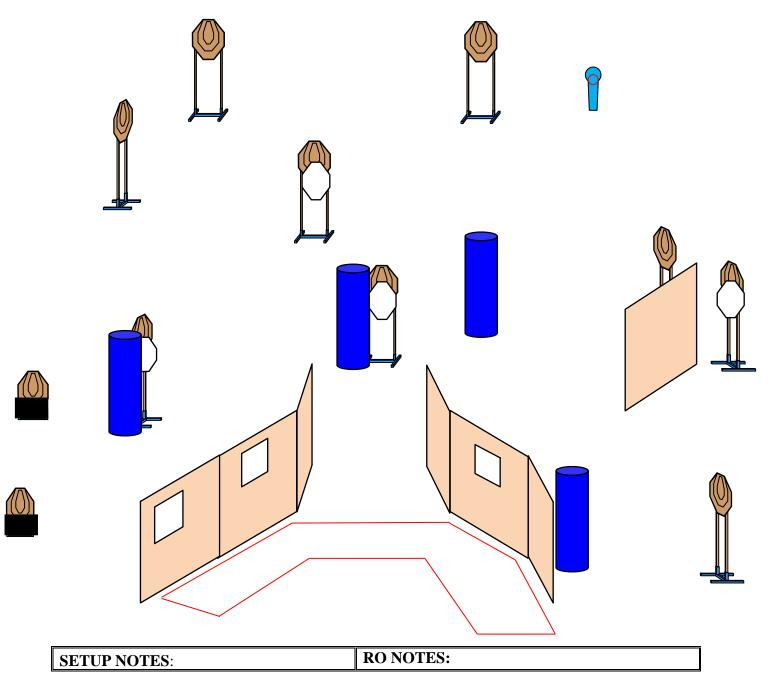
Stage 1 TASPOL Range		
RULES: IPSC Handgun Rules, 2024		
START POSITION: Standing anywhere. Hands relaxed by your side.		
HANDGUN READY CONDITION: Defau	.lt	
STAGE PROCEDURE	SCORING	
On the start signal engage all targets	No. of rounds to be scored: 23	
	TARGETS: 11 IPSC Targets	
	1 IPSC mini popper	
	Stage Point: 115	
	Time Starts: Audible	



Stage 2 Range 1 Left RULES: IPSC Handgun Rules, 2024	
START POSITION: Standing, at position "A HANDGUN READY CONDITION: Defau	
STAGE PROCEDURE On the start signal engage all targets	SCORING No. of rounds to be scored: 11 TARGETS: 4 IPSC Targets 3 IPSC Mini Poppers Stage Points: 55 Time Starts: Audible

SETUP NOTES:	RO NOTES:
--------------	-----------

Stage 3 Range 1 Right RULES: IPSC Handgun Rules, 2024 START POSITION: Seated, hands flat on marks on table as demonstrated. HANDGUN READY CONDITION: Handgun loaded and placed flat within the conf table facing down range. Any spare mags to be used placed on table. STAGE PROCEDURE On the start signal engage all targets No. of rounds to be scored: 9 TARGETS: 4 IPSC Targets 1 IPSC Plate	ines of the
HANDGUN READY CONDITION: Handgun loaded and placed flat within the confidence of table facing down range. Any spare mags to be used placed on table. STAGE PROCEDURE SCORING On the start signal engage all targets No. of rounds to be scored: 9 TARGETS: 4 IPSC Targets	ines of the
table facing down range. Any spare mags to be used placed on table.STAGE PROCEDURESCORINGOn the start signal engage all targetsNo. of rounds to be scored: 9TARGETS:4 IPSC Targets	ines of the
STAGE PROCEDURESCORINGOn the start signal engage all targetsNo. of rounds to be scored: 9TARGETS:4 IPSC Targets	
On the start signal engage all targetsNo. of rounds to be scored: 9TARGETS:4 IPSC Targets	
TARGETS: 4 IPSC Targets	
Stage Points: 45	
Time Starts: Audible	

SETUP NOTES:	RO NOTES:

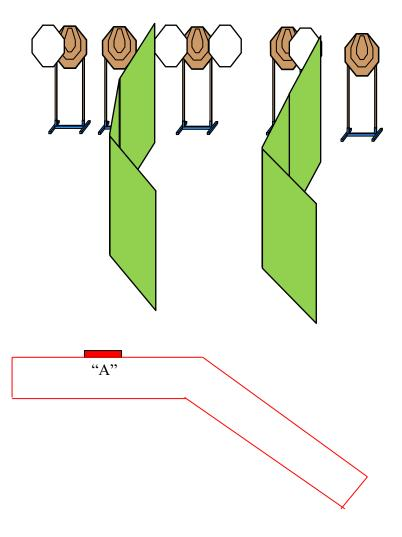
Stage 4 Range 2 Left

RULES: IPSC Handgun Rules, 2024

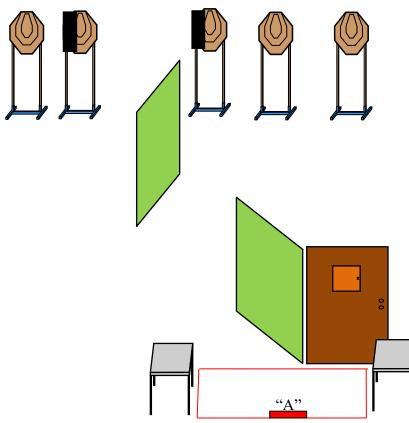
START POSITION: Standing at Position "A" Toes touching mark, Hands clasped at chest as demonstrated.

HANDGUN READY CONDITION: Default

STAGE PROCEDURE	SCORING
On the start signal engage all targets	No. of rounds to be scored: 10
	TARGETS: 5 IPSC Targets
	Stage Points: 50
	Time Starts: Audible

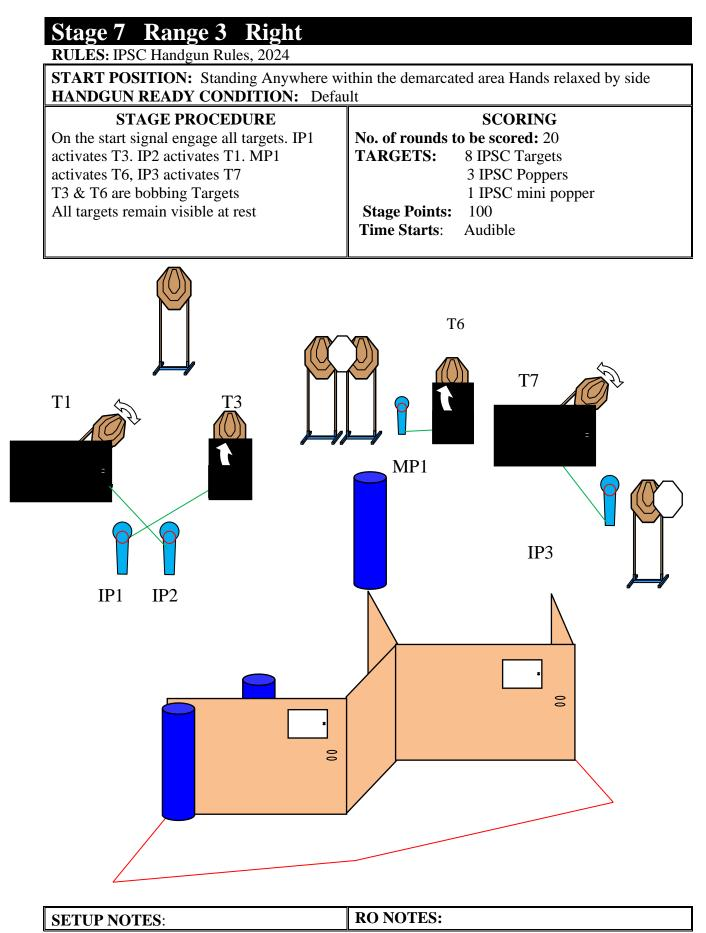


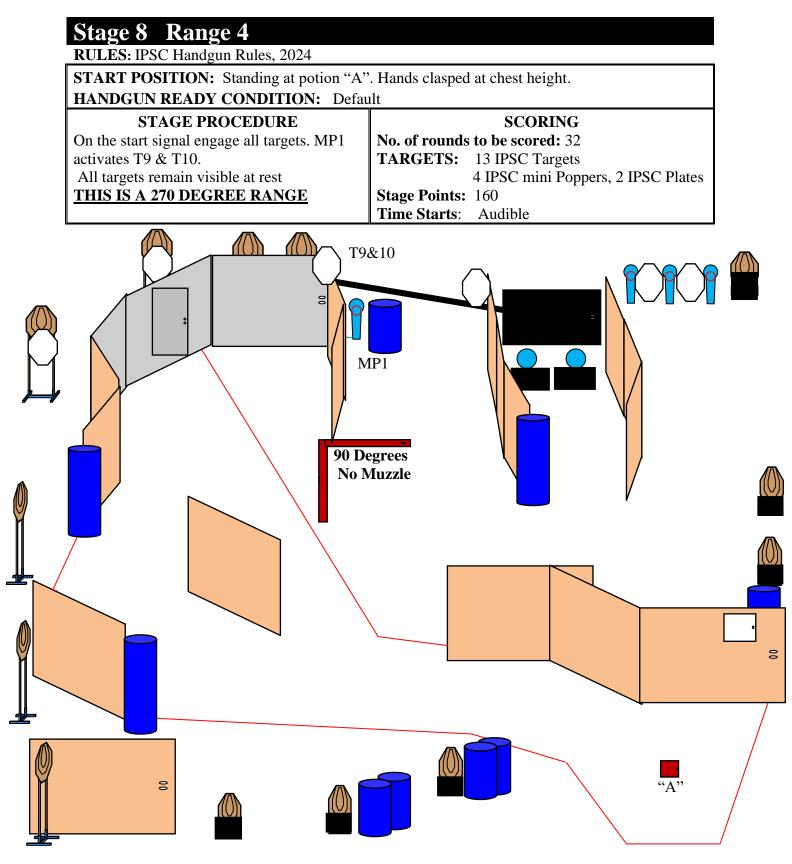
Stage 5 Range 2 Right		
RULES: IPSC Handgun Rules, 2024		
START POSITION: Standing at position "A	A" Heels on mark, Hands relaxed by side	
HANDGUN READY CONDITION: Gun has magazine well and chamber empty and is placed on either table facing down range. All magazines to be used placed on remaining table.		
STAGE PROCEDURE	SCORING	
On the start signal engage all targets.	No. of rounds to be scored: 10	
	TARGETS: 5 IPSC Targets	
	Stage Points: 50	
	Time Starts: Audible	

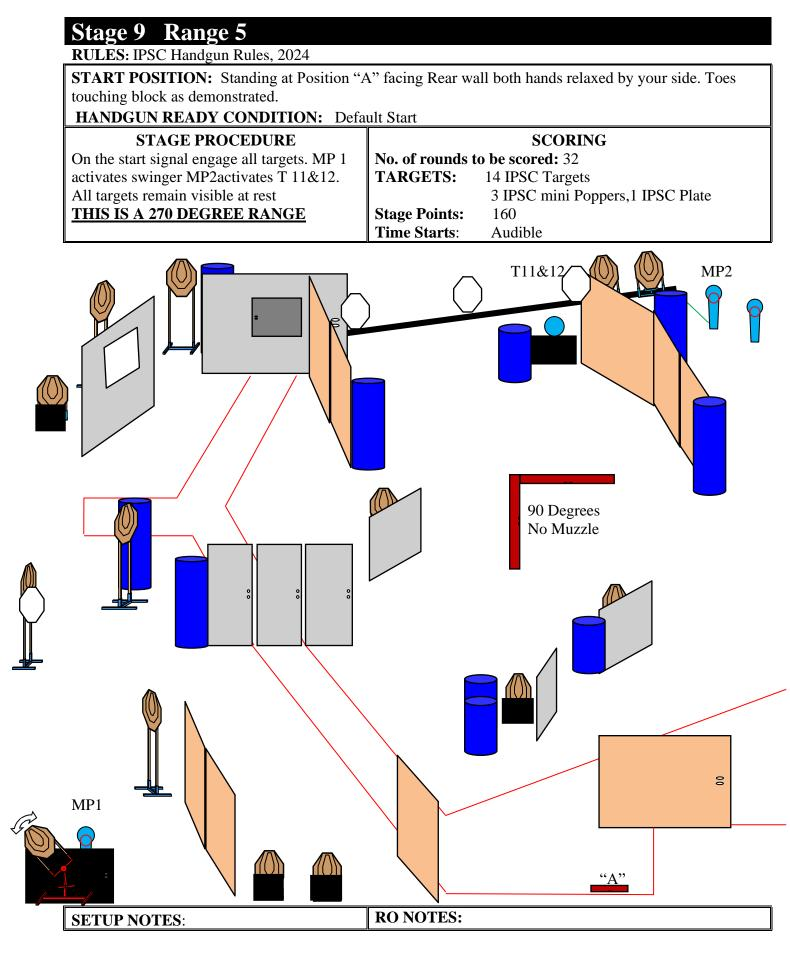


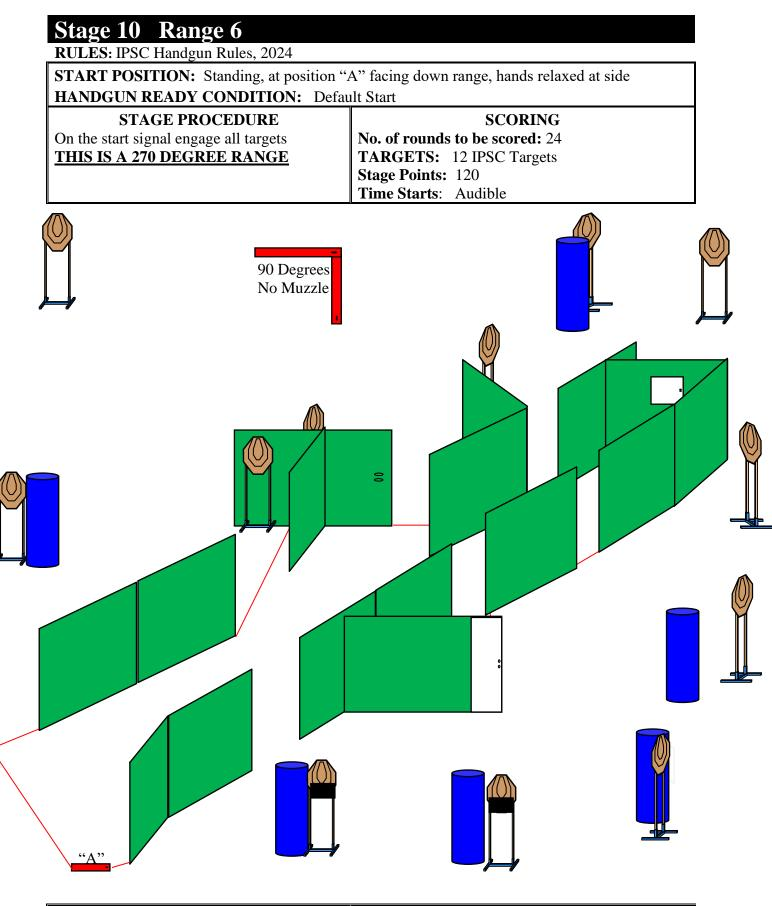
|--|

Stage 6 Range 3 Left	
RULES: IPSC Handgun Rules, 2024	
START POSITION Standing anywhere withi HANDGUN READY CONDITION: Defau	
STAGE PROCEDURE	SCORING
On the start signal engage all targets	No. of rounds to be scored: 11
	TARGETS: 4 IPSC Targets
IP1 activates T1. IP2 activates T2. IP3	3 IPSC Poppers Stage Points: 55
activates T4.Targets 1&2 remain visible at rest T4 is a disappearing target	Time Starts: Audible
T1 T2 T2 T2 T2 T2 T2 T2	
SETUP NOTES	RO NOTES:



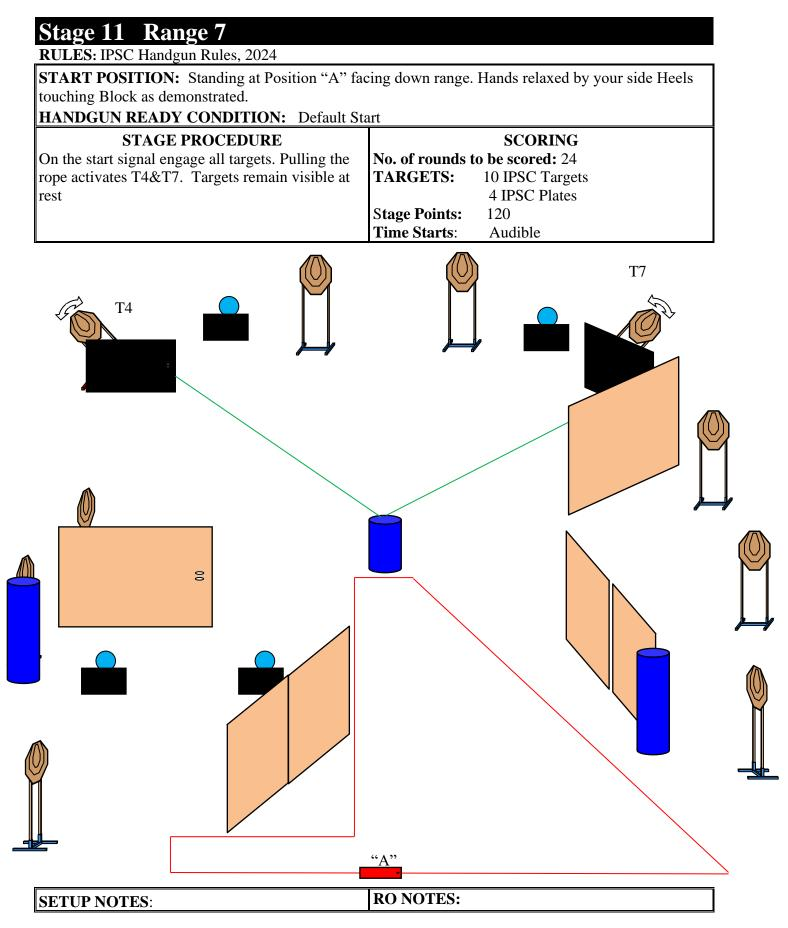






SETUP NOTES:

RO NOTES:



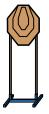
Stage 12 Range 7

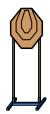
RULES: IPSC Handgun Rules, 2024

START POSITION: Standing anywhere within the demarcated area hands held at shoulder level as demonstrated.

HANDGUN READY CONDITION: Default

STAGE PROCEDURE	SCORING
On the start signal engage all targets.	No. of rounds to be scored: 8
	TARGETS: 4 IPSC Targets
	Stage Points: 40
	Time Starts: Audible











SETUP NOTES:	RO NOTES: