

2023 Rifle & Shotgun Nationals Tournament

(Level 3)

Impact Practical Shooting League Mt Gambier, SA

Saturday, 18 November (Rifle) Sunday, 19 November (Shotgun)





2023 National R&S Tournament - Rifle

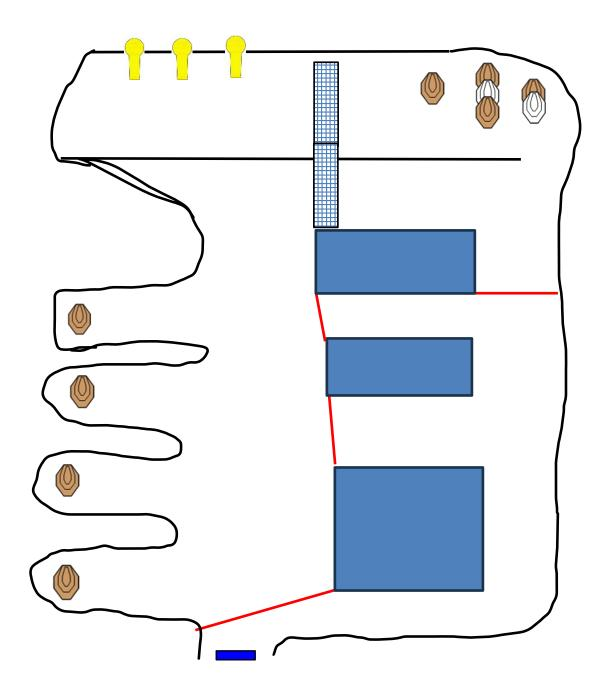
AREA	STAGE	RANGE	Rounds	COF	Shots/ Paper	Target (T)	Target (DT)	Popper (P)	Plate (PL)	POINTS	%
	٢	-	19	Μ	2	8	0	3	0	65	15.6
	2	9	10	S	2	5	0	0	0	50	8.2
	3	7	20	Μ	2	10	0	0	0	100	16.4
Ţ	4	8	10	S	2	2	0	0	0	50	8.2
	5	2	6	S	Ļ	6	0	0	0	45	7.4
	9	3	34	Γ	2	17	0	0	0	170	27.9
	7	4	10	S	2	5	0	0	0	50	8.2
	8	5	10	Μ	1	5	0	0	5	50	8.2
٢	8	8	122	4:3:1		64	0	3	5	610	100.0

RANGE 1

START POSITION:

Standing erect, heels touching mark – as demonstrated - with the rifle in the ready condition, held in both hands, stock touching the competitor at hip level, barrel parallel to the ground, trigger guard downwards, muzzle pointing downrange with the fingers outside the trigger guard. Loaded (Option 1).

PROCEDURE	S	SCORING
On the Start Signal, Engage targets.	Minimum no of rounds:	19 rounds, 95 points.
	Targets:	8 IPSC Mini Targets, 3 IPSC
		Poppers.
	Time starts:	Audible.

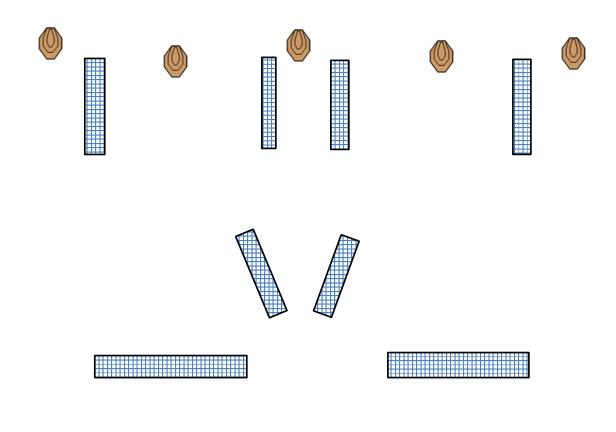


RANGE 6

START POSITION:

Standing erect, anywhere within the demarcated area, with the rifle in the ready condition, held in both hands, stock touching the competitor at hip level, barrel parallel to the ground, trigger guard downwards, muzzle pointing downrange with the fingers outside the trigger guard. Loaded (Option 1).

PROCEDURE	S	CORING
On the Start Signal, Engage targets.	Minimum no of rounds: Targets: Time starts:	10 rounds, 50 points. 5 IPSC Mini Targets. Audible.

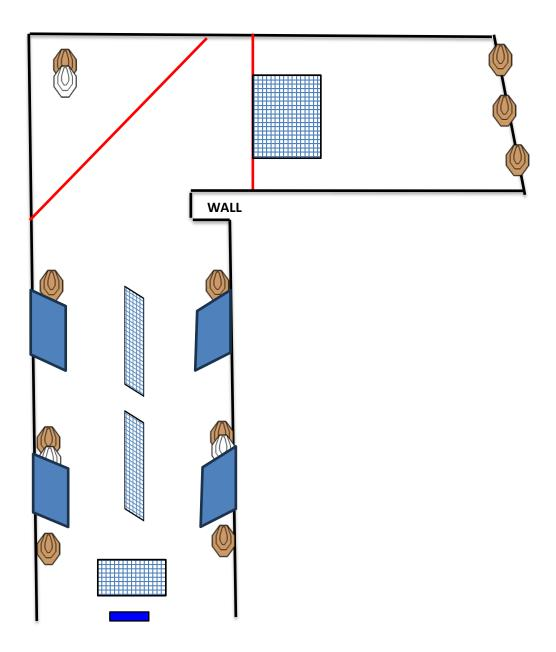


RANGE 7

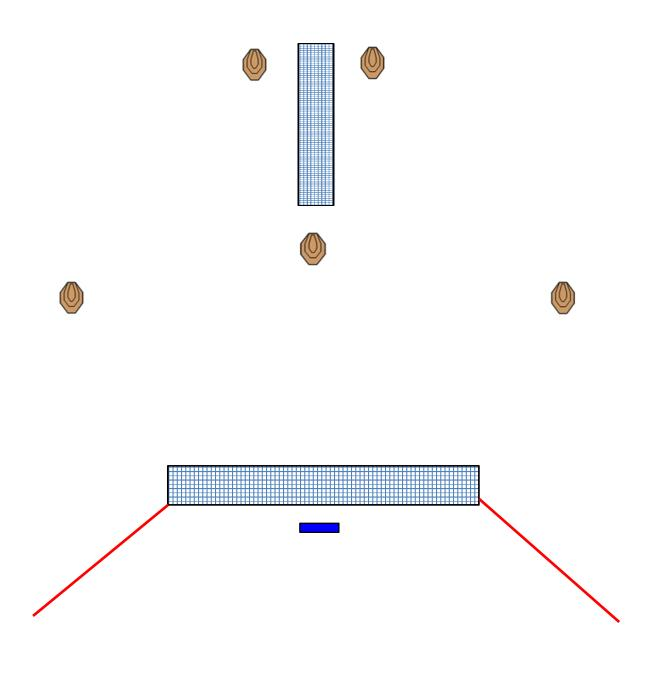
START POSITION:

Standing erect, toes touching mark – as demonstrated - with the rifle in the ready condition, held in both hands, stock touching the competitor at hip level, barrel parallel to the ground, trigger guard downwards, muzzle pointing downrange with the fingers outside the trigger guard. Loaded (Option 1).

SCORING
no of rounds: 20 rounds, 100 points. 10 IPSC Mini Targets. s: Audible.



STAGE 4	RIF	E	RANGE 8
START POSITION: RIFLE READY CONDITION:	condition, held in both h	ands, stock touching the con ard downwards, muzzle poi	ed - with the rifle in the ready mpetitor at hip level, barrel parallel nting downrange with the fingers
PROCEDU	RE SCORING		
On the Start Signal, Engage targets.		Minimum no of rounds: Targets: Time starts:	10 rounds, 50 points. 5 IPSC Mini Targets. Audible.

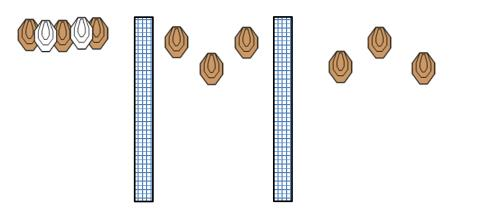


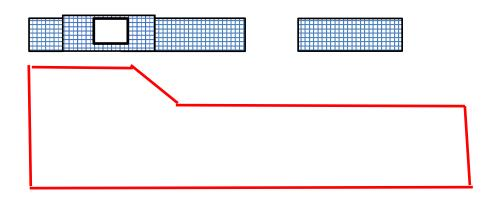
RANGE 2

START POSITION:

Standing erect, anywhere within the demarcated area, with the rifle in the ready condition, held in both hands, stock touching the competitor at hip level, barrel parallel to the ground, trigger guard downwards, muzzle pointing downrange with the fingers outside the trigger guard. Loaded (Option 1).

KIFLE KEADY CONDITION: Loaded (Option 1).		
PROCEDURE	S	CORING
On the Start Signal, Engage targets with one scoring shot per	Minimum no of rounds:	9 rounds, 45 points.
paper target.	Targets:	9 IPSC Mini Targets.
	Time starts:	Audible.





RANGE 3

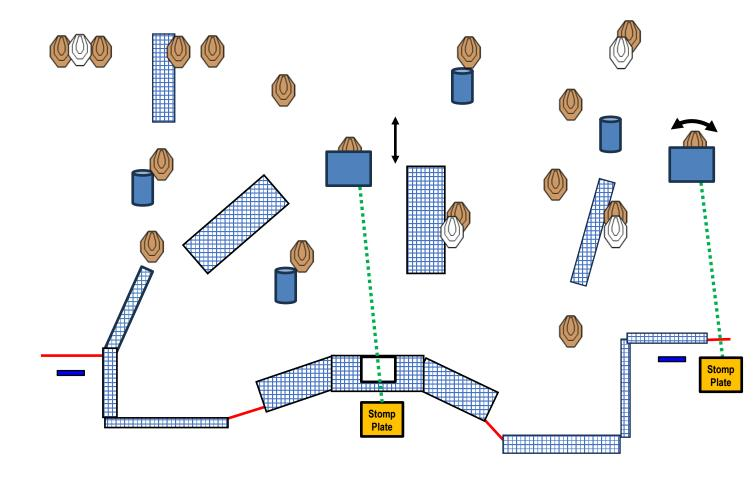
START POSITION:

Standing erect, toes touching either mark – as demonstrated - with the rifle in the ready condition, held in both hands, stock touching the competitor at hip level, barrel parallel to the ground, trigger guard downwards, muzzle pointing downrange with the fingers outside the trigger guard.

RIFLE READY CONDITION:

Loaded (Option 1).

PROCEDURE	SCORING
On the Start Signal, Engage targets.	Minimum no of rounds: 34 rounds, 170 points.
Centre Stomp Plate activates bobbing target and right-hand	Targets:17 IPSC Targets.
Stomp Plate activates swinging target – both of which remain	Time starts: Audible.
visible at rest.	

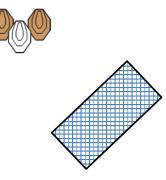



RANGE 4

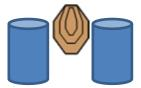
START POSITION:

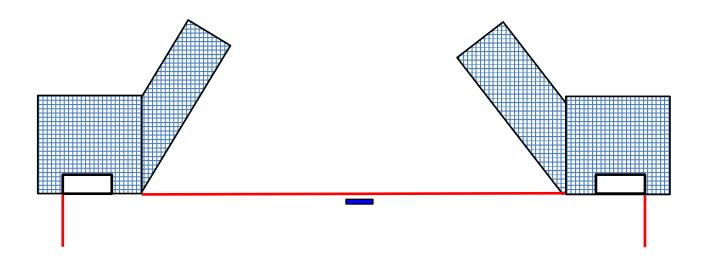
Standing erect, toes touching mark – as demonstrated - with the rifle in the ready condition, held in both hands, stock touching the competitor at hip level, barrel parallel to the ground, trigger guard downwards, muzzle pointing downrange with the fingers outside the trigger guard. Loaded (Option 2).

PROCEDURE	S	SCORING
On the Start Signal, Engage targets.	Minimum no of rounds:	10 rounds, 50 points.
	Targets:	1 IPSC Target, 4 IPSC Mini
		Targets.
	Time starts:	Audible.










RIFLE

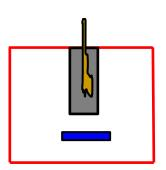
RANGE 5

START POSITION:

Standing erect, facing down the range, heels touching mark, hands held naturally at the sides – as demonstrated – with rifle in the ready condition, placed on benchtop facing directly down the range. Unloaded (Option 3).

PROCEDURE	S	SCORING
On the Start Signal, Engage targets with one scoring shot per	Minimum no of rounds:	10 rounds, 50 points.
paper target.	Targets:	5 IPSC Mini Targets, 5 IPSC
		Plates.
	Time starts:	Audible.





2023 National R&S Tournament - Shotgun

	STAGE	GE	RANGE	Rounds B/S	Rounds SGs	Rounds Slugs	COF	Shots/ Paper	Target (T)	Target (DT)	Popper (P)	Plate (PL)	Clays (FT)	Clays (DC)	POINTS	%
	6		-	16	0	0	Μ		0	0	9	10	0	0	80	14.7
	10		9	16	0	0	Σ		0	0	9	10	0	0	80	14.7
8 0	11		٢	16	0	0	Μ		0	0	7	4	8	0	80	14.7
	12		œ	0	Q	0	S	7	9	0	0	0	0	0	60	11.0
	13	~	2	8	0	0	S		0	0	2	9	0	0	40	7.3
4 4 2 4 2 4 2 4 2 4 2 4 2 4 2 4 2 4 2 4 3 4 3 4 4 4 4 4 4 4 5 4 4 4 4 4 5 4 4 4 4 4 4 4 4 4 4 4 4 4 5 4 4 4 4 4 5 4 4 4 4 4 5 4 4 4 4 4 4 4 5 4 4 4 4 4 4	14	4	3	25	0	0			0	0	2	19	4	0	125	22.9
5 0 0 6 8 0 0 14 0 21 21 8 4:3:1 14 0 14 0 21 21	15	5	4	8	0	0	S		0	0	-	3	4	0	40	7.3
8 89 6 8 4:3:1 14 0 21 52 16 0	16	9	5	0	0	8	S	1	8	0	0	0	0	0	40	7.3
	F	16	8	89	9	8	4:3:1		14	0	21	52	16	0	545	100.0

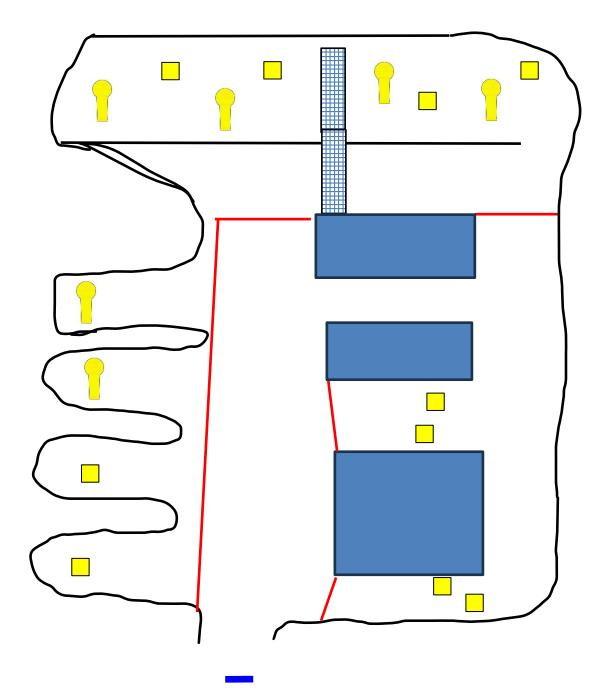
SHOTGUN

START POSITION:

Standing erect, heels touching mark – as demonstrated - with the shotgun in the ready condition held naturally in the strong hand only, barrel parallel to the ground, trigger guard downwards, muzzle pointing downrange with fingers outside the trigger guard and weak hand hanging naturally at the side.

SHOTGUN READY CONDITION: Loaded (Option 1). **AMMUNITION TYPE:**

PROCEDURE	SCORING
On the Start Signal, Engage targets.	Minimum no of rounds:16 rounds, 80 points.Targets:6 IPSC Poppers, 10 IPSC Plates.Time starts:Audible.



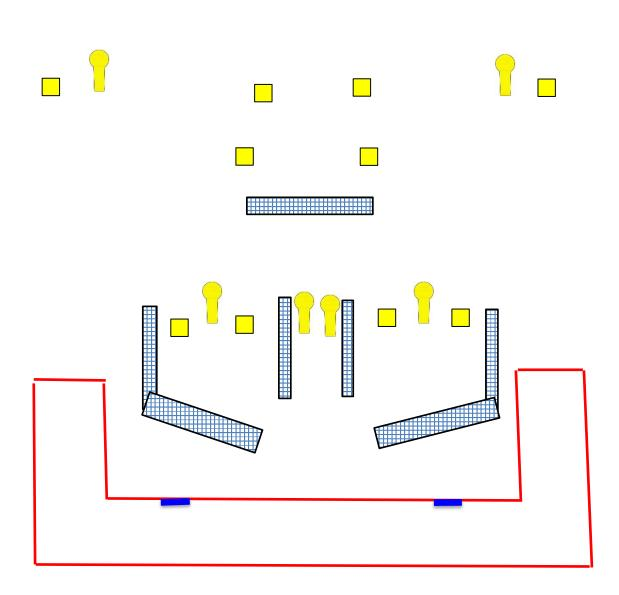
SHOTGUN

START POSITION:

Standing erect, toes touching either mark - as demonstrated - with the shotgun in the ready condition, held in both hands, stock touching the competitor at hip level, barrel parallel to the ground, trigger guard downwards, muzzle pointing downrange with the fingers outside the trigger guard.

SHOTGUN READY CONDITION: Unloaded (Option 3). **AMMUNITION TYPE:**

PROCEDURE	S	CORING
On the Start Signal, Engage targets.	Minimum no of rounds: Targets: Time starts:	16 rounds, 80 points. 6 IPSC Poppers, 10 IPSC Plates. Audible.



SHOTGUN

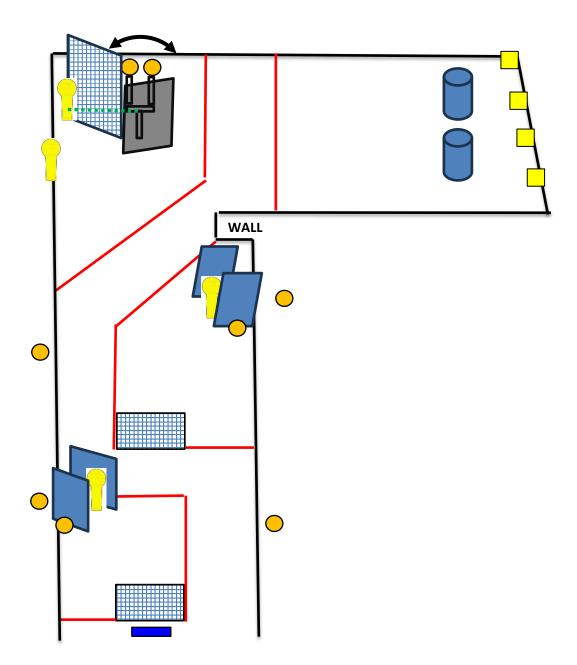
RANGE 7

START POSITION:

Standing erect, toes touching mark – as demonstrated - with the shotgun in the ready condition, held in both hands, stock touching the competitor at hip level, barrel parallel to the ground, trigger guard downwards, muzzle pointing downrange with the fingers outside the trigger guard.

SHOTGUN READY CONDITION: Loaded (Option 1). **AMMUNITION TYPE:**

PROCEDURE	SCORING	
On the Start Signal, Engage targets. Furthest downrange popper activates 2 swinging frangible	Minimum no of rounds Targets:	4 IPSC Poppers, 4 IPSC Plates,
targets which remain visible at rest.	Time starts:	8 Frangible Targets. Audible.



SHOTGUN

RANGE 8

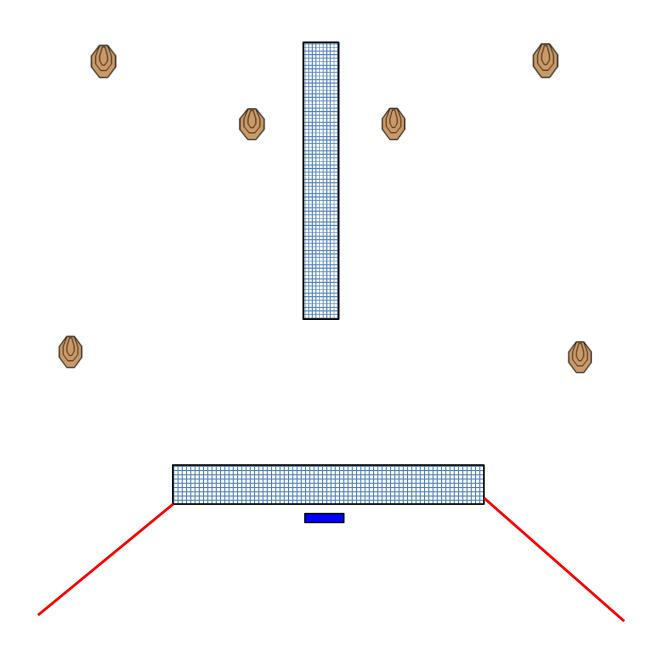
START POSITION:

Standing erect, toes touching mark - as demonstrated - with the shotgun in the ready condition, held in both hands, stock touching the competitor at hip level, barrel parallel to the ground, trigger guard downwards, muzzle pointing downrange with the fingers outside the trigger guard.

SHOTGUN READY CONDITION: Loaded (Option 1). **AMMUNITION TYPE:**

Buckshot SG 00 (9 Pellets).

PROCEDURE	SCORING	
On the Start Signal, Engage targets.	Minimum no of rounds:	6 rounds, 60 points.
	Targets:	6 IPSC Targets.
	Scoring hits per paper:	2.
	Time starts:	Audible.



SHOTGUN

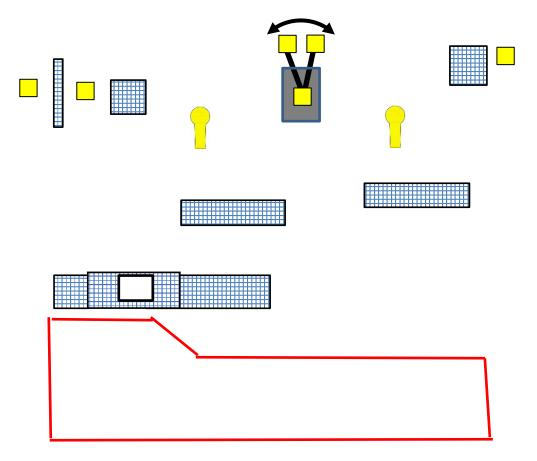
RANGE 2

START POSITION:

Standing erect, anywhere within the demarcated area, with the shotgun in the ready condition held naturally in the strong hand only, barrel parallel to the ground, trigger guard downwards, muzzle pointing downrange with fingers outside the trigger guard and weak hand hanging naturally at the side.

SHOTGUN READY CONDITION: Loaded (Option 1). **AMMUNITION TYPE:**

PROCEDURE	SCORING	
On the Start Signal, Engage targets. Centre plate activates 2 swinging plates which remain visible at rest	Minimum no of rounds Targets: Time starts:	8 rounds, 40 points.2 IPSC Poppers, 6 IPSC Plates.Audible.



SHOTGUN

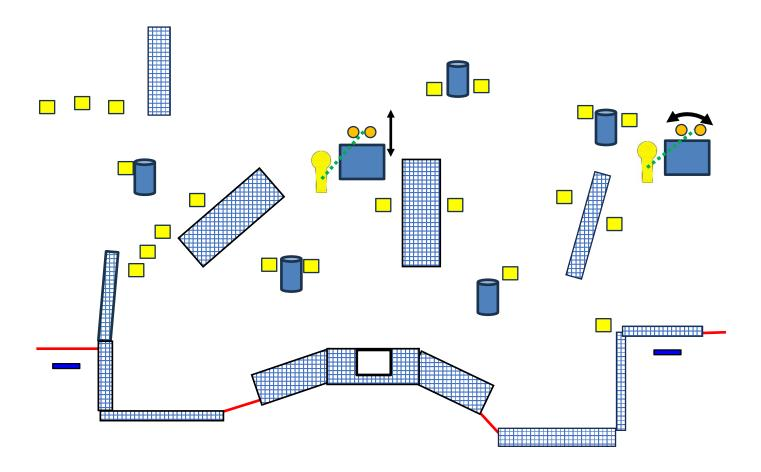
RANGE 3

START POSITION:

Standing erect, toes touching either mark - as demonstrated - with the shotgun in the ready condition, held in both hands, stock touching the competitor at hip level, barrel parallel to the ground, trigger guard downwards, muzzle pointing downrange with the fingers outside the trigger guard.

SHOTGUN READY CONDITION: Loaded (Option 1). **AMMUNITION TYPE:**

PROCEDURE	SCORING	
On the Start Signal, Engage targets.	Minimum no of rounds: 25 rounds,	125 points.
Left-hand popper activates adjacent 2 bobbing frangible	Targets:2 IPSC Pop	pers, 19 IPSC Plates,
targets and right-hand popper activates adjacent 2 swinging	4 Frangible	Targets.
frangible targets. – all of which remain visible at rest.	Time starts: Audible.	



SHOTGUN

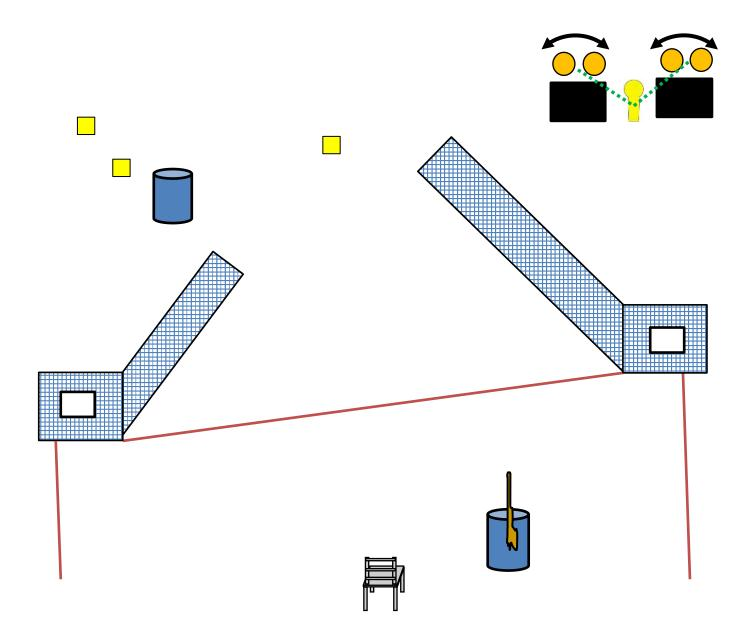
RANGE 4

START POSITION:

Seated in chair, both feet on ground, hands on knees - as demonstrated - with shotgun in the ready condition, placed on drum facing directly down the range. SHOTGUN READY CONDITION: Unloaded (Option 3). Birdshot.

AMMUNITION TYPE:

PROCEDURE		SCORING
On the Start Signal, Engage targets.	Rounds to be scored:	8 rounds, 40 points.
Popper activates 2 sets of 2 swinging frangible targets – all of	Targets:	1 IPSC Popper, 3 IPSC Plates,
which remain visible at rest.		4 Frangible Targets.
	Time starts:	Audible.



SHOTGUN

RANGE 5

START POSITION:

Standing erect, anywhere within the demarcated area, with the shotgun in the ready condition, held in both hands, stock touching the competitor at hip level, barrel parallel to the ground, trigger guard downwards, muzzle pointing downrange with the fingers outside the trigger guard.

SHOTGUN READY CONDITION: Loaded (Option 1). **AMMUNITION TYPE:**

PROCEDURE	SCORING	
On the Start Signal, Engage targets.	Minimum no of rounds: Targets:	8 rounds, 40 points. 1 IPSC Target, 4 IPSC Universal Targets.
	Scoring hits per paper: Time starts:	1. Audible.

Slugs.

